bag

A bag knitted in the round with a circular base, then worked in rows to create long handles to easily go over the shoulder. Knitted in bands of stitch and yarn textures.

Measurements One size Approx. 34cm in diameter x 35cm tall

Materials Rowan Creative Linen 50% Cotton, 50% Linen Approx. 200m per 100g hank Quantity: A 3 hanks (photographed in Straw 622) B 1 hank (photographed in True Black 653) Rowan Felted Tweed Aran 50% Wool, 25% Viscose, 25% Alpaca Approx. 87m per 50g ball C 1 ball (photographed in Cinnamon 780) 4.5mm and 5mm circular needles 60cm length wire Stitch marker Stitch holder Approx. 75cm x 120cm linen fabric for lining Large-eyed blunt tipped sewing needle Note: Yarn amounts given are based on average requirements and are approximate.

Tension

21 sts and 28 rows to 10cm meas over St st using 4.5mm

needles. Change needle size as necessary to ensure the correct tension.

bobble pot

A pot cover or plant holder knitted in the round using the yarn held double with contemporary texture created by tactile bobbles

Measurements One size Approx. 15.5cm diameter x 16cm high

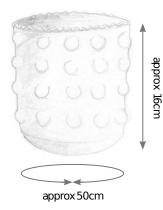
Materials Rowan Creative Linen 50% Cotton, 50% Linen Approx. 200m per 100g hank Quantity: 1 hank (photographed in Natural 621) 5mm circular needles 60cm length wire Stitch marker Large-eyed blunt tipped sewing needle Note: Yarn amounts given are based on average requirements and are approximate.

Tension

16 sts and 22 rows to 10cm meas over St st using 5mm needles with yarn held double. Change needle size as necessary to ensure the correct tension. Note

Yarn used double throughout.

The magic loop technique is used for the base. (See p.70)



cardigan

A relaxed fit drop shoulder cardigan knitted in stocking stitch with outside seams at rib edges and armholes and two patch pockets to detail. The back shoulder is shaped with a fully fashioned technique and shoulders are finished with three-needle cast off on the outside. The button bands are worked integrally in with the front pieces and the sleeves are picked up at the armhole and worked down to the cuffs to give a neat finish.

Measurements

2 9 1 3 4 5 6 7 8 Finished chest: 106 116 126 136 146 156 166 176 186 cm Length: 61 63 65 67 69 71 73 75 77 cm Sleeve underarm: 44 44 44 44 42 42 42 40 40 cm

Note: Design shown in photos is a size 2. Model is UK size 8, height 5'3".

Materials Rowan Creative Linen 50% Cotton, 50% Linen Approx. 200m per 100g hank Quantity: 7(7:8:9:9:10:11:11:12) hanks (photographed in Natural 621) 4mm and 4.5mm needles Stitch markers Stitch markers Stitch holders 5 buttons 2cm diameter Large-eyed blunt tipped sewing needle Note: Yarn amounts given are based on average requirements and are approximate.

Tension

21 sts and 28 rows to 10cm meas over St st using 4.5mm needles. Change needle size as necessary to ensure the correct tension.



cell stitch cushions

Using the same open work stitch in a different weight or fibre to create very simple squares to create textural cushions.

Big Wool Cushion Materials Rowan Big Wool 100% Wool Approx. 80m per 100g ball ---Quantity: 3 balls (photographed in Cactus 083) 7mm needles 50cm x 50cm cushion pad Linen fabric for backing approx. 60cm x 75cm Large-eyed blunt tipped sewing needle Note: Yarn amounts given are based on average requirements and are approximate.

Creative Linen Cushion Materials Rowan Creative Linen 50% Cotton, 50% Linen Approx. 200m per 100g hank Quantity: 2 hanks (photographed in Straw 622) 3.75mm needles 40cm x 40cm cushion pad Linen fabric for backing approx. 50cm x 70cm Large-eyed blunt tipped sewing needle Note: Yarn amounts given are based on average requirements and are approximate.

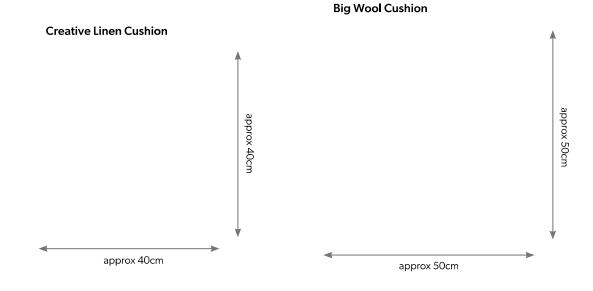
Tension

Big Wool

13 sts and 16 rows to 10cm meas over pattern using 7mm needles. Change needle size as necessary to ensure the correct tension.

Creative Linen

21 sts and 28 rows to 10cm meas over pattern using 3.75mm needles. Change needle size as necessary to ensure the correct tension.



lampshade

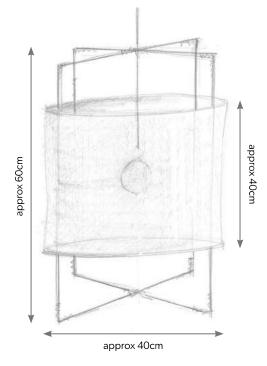
A Japanese inspired lampshade made from a basic willow frame and a sleeve of fine open knitting stretched over the centre of the frame.

Measurements One size Approx. 41cm diameter x 39cm high

Materials Rowan Kidsilk Haze 70% Mohair, 25% Silk Approx. 210m per 25g ball Quantity: 2 balls (photographed in Jelly 597) 5.5mm and 7mm circular needles 80cm length wire Stitch marker Lampshade frame made from natural flexible willow and masking tape Large-eyed blunt tipped sewing needle Note: Yarn amounts given are based on average requirements and are approximate.

Tension

Approx. 15 sts and 22 rows to 10cm meas over St st using 5.5mm needles. Change needle size as necessary to ensure the correct tension.



patchwork blanket

A refined version of the traditional patchwork blanket worked using the intarsia technique rather than individual squares sewn together. Knitted in stocking stitch and reverse stocking stitch to make the blanket reversible with added interest in the colour change rows.

One size Approx. 120cm x 120cm Materials Rowan Felted Tweed Aran 50% Wool, 25% Viscose, 25% Alpaca Approx. 87m per 50g ball Quantity: A 3 balls (photographed in Cinnamon 780) B 3 balls (photographed in Carbon 759) C 3 balls (photographed in Treacle 783) D 3 balls (photographed in Pine 782) E 3 balls (photographed in Granite 719) F 3 balls (photographed in Stone 781) 5mm circular needles 100cm length wire Large-eyed blunt tipped sewing needle Note: Yarn amounts given are based on average requirements and are approximate

Tension

20cm

Measurements

16 sts and 23 rows to 10cm meas over St st using 5mm needles. Change needle size as necessary to ensure the correct tension.

Approx 120cm						•
A	F	В	A	С	D	
С	D	А	F	A	E	
В	F	E	С	В	F	Appro
E	A	С	D	F	В	Approx 120cm
D	С	F	В	A	Е	
F	E	D	С	В	А	V

pot

A plain stocking stitch version of the plant pot.

Measurements One size Approx. 10.5cm diameter x 12.5cm high

Materials Rowan Creative Linen 50% Cotton, 50% Linen Approx. 200m per 100g hank Quantity: 1 hank (photographed in Natural 621) 5mm circular needle 60cm length wire Stitch marker Large-eyed blunt tipped sewing needle Note: Yarn amounts given are based on average requirements and are approximate.

Tension

16 sts and 22 rows to 10cm meas over St st using 5mm needles with yarn held double. Change needle size as necessary to ensure the correct tension.

rug

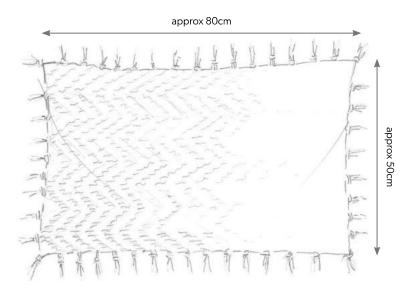
A small rug worked using the yarn held double to create a practical textile. Knitted in a herringbone stitch for a woven look, and finished with short simple tufts.

Measurements One size Approx. 80cm x 50cm

Materials Rowan Creative Linen 50% Cotton, 50% Linen Approx. 200m per 100g hank Quantity: 6 hanks (photographed in Natural 621) 5mm circular needles 80cm length wire 4.5mm crochet hook (to add tufts) Large-eyed blunt tipped sewing needle Note: Yarn amounts given are based on average requirements and are approximate.

Tension

20 sts and 26 rows to 10cm meas over pattern using 5mm needles with yarn held double. Change needle size as necessary to ensure the correct tension.



stitch throw


A square throw knitted in an exaggerated trellis stitch with raw edges.

Measurements One size Approx. 120cm x 120cm

Materials Rowan Creative Linen 50% Cotton, 50% Linen Approx. 200m per 100g hank Quantity: 8 hanks (photographed in Apple 629) 4mm circular needles 100cm length wire Stitch markers Large-eyed blunt tipped sewing needle Note: Yarn amounts given are based on average requirements and are approximate.

Tension

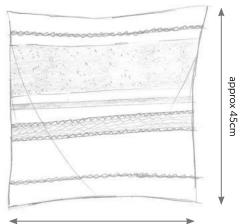
19 sts and 26 rows to 10cm, meas over pattern using 4mm needles. Change needle size as necessary to ensure the correct tension.



stripe cushion

A simple cushion worked in textures of linen and tweed, knitted in stripes and blocks of colour in stocking stitch and reverse stocking stitch allowing the colour change rows to provide further detail.

Measurements One size Approx. 45cm x 45cm Materials **Rowan Creative Linen** 50% Cotton, 50% Linen Approx. 200m per 100g hank Quantity: A 2 balls (photographed in Natural 621) Rowan Felted Tweed Aran 50% Wool, 25% Viscose, 25% Alpaca Approx. 87m per 50g ball Quantity: B 1 ball (photographed in Treacle 783) 4mm needles 45cm x 45cm cushion pad Linen fabric for backing approx. 50cm x 75cm Large-eyed blunt tipped sewing needle



approx 45cm

sweater

A long sleeve drop-shoulder sweater, knitted in stocking stitch with 2 x 2 rib welts, cuffs and collar. The stitches are picked up on the right side of the garment at welts, armhole and neck to create an external seam detail. The back shoulder is shaped with a fully fashioned technique and shoulders are finished with three-needle cast off on the outside. The sleeves are picked up at the armhole and worked down to the cuffs. Finished with a patch pocket hand stitched into position to detail.

Measurements

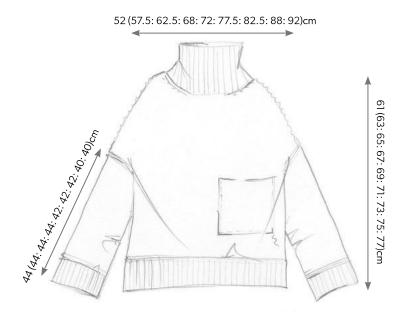
2 5 7 9 1 3 4 6 8 Finished chest: 104 115 125 136 144 155 165 176 184 cm Length: 61 63 65 73 75 67 69 71 77 cm Sleeve underarm: 44 44 44 44 42 42 42 40 40 cm

Note: Design shown in photos is a size 2. Model is UK size 8, height 5'3".

Materials Rowan Softyak DK 76% Cotton, 15% Yak, 9% Nylon Approx. 135m per 50g ball Quantity: 11(12:13:14:15:17:18:19:21) balls (photographed in Cream 230 and Black 250) 4mm needles 3.75mm circular needle 60cm length wire Stitch markers Stitch holders Large-eyed blunt tipped sewing needle Note: Yarn amounts given are based on average requirements and are approximate.

Tension

22 sts and 30 rows to 10cm meas over St st using 4mm needles. Change needle size as necessary to ensure the correct tension.



tassel cushion

A simple cushion knitted in stocking stitch and reverse stocking stitch in stripes and bands of colour and texture, embellished with basic embroidery and with tassels in each corner.

Measurements One size Approx. 50cm x 30cm

Materials **Rowan Creative Linen** 50% Cotton, 50% Linen Approx. 200m per 100g hank Quantity: A 2 hanks (photographed in Straw 622) B 1 hank (photographed in True Black 653) Rowan Felted Tweed Aran 50% Wool, 25% Viscose, 25% Alpaca Approx. 87m per 50g ball Quantity: C 1 ball (photographed in Treacle 783) D 1 ball (photographed in Cinnamon 780) 4mm needles 30cm x 50cm cushion pad Linen fabric for backing approx. 50cm x 70cm Large-eyed blunt tipped sewing needle Note: Yarn amounts given are based on average requirements and are approximate.

approx 50cm

trellis stitch cushion

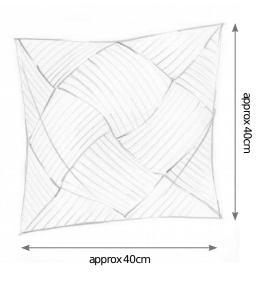
A simple cushion knitted in an exaggerated trellis stitch and made with a linen fabric back.

Measurements One size Approx. 40cm x 40cm

Materials Rowan Creative Linen 50% Cotton, 50% Linen Approx. 200m per 100g hank Quantity: 2 hanks (photographed in Natural 621) 4mm needles Stitch marker 40cm x 40cm cushion pad Linen fabric for backing approx. 50cm x 70cm Large-eyed blunt tipped sewing needle Note: Yarn amounts given are based on average requirements and are approximate.

Tension

19 sts and 26 rows to 10cm meas over pattern using 4mm needles. Change needle size as necessary to ensure the correct tension.



wall hanging

A large piece of knitting worked in rows of texture stitch patterns using the yarn held double and large needles so that the stitches are exaggerated. Do not cast off, but thread the stitches on a rod to hang on a wall inside, and fringe to detail.

Measurements One size Approx. 45cm x 65cm

Materials Rowan Creative Linen 50% Cotton, 50% Linen Approx. 200m per 100g hank Quantity: 2 hanks (photographed in Natural 621) 10mm needles Large cable needle 10mm crochet hook (to add fringing) Stick, bamboo or metal rod for hanging Large-eyed blunt tipped sewing needle Note: Yarn amounts given are based on average requirements and are approximate

Tension

11 sts and 12 rows to 10cm meas over St st using 10mm needles with two ends of the yarn held together. Change needle size as necessary to ensure the correct tension.

